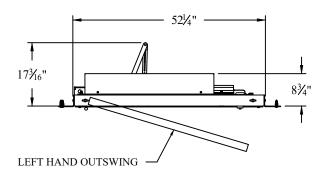
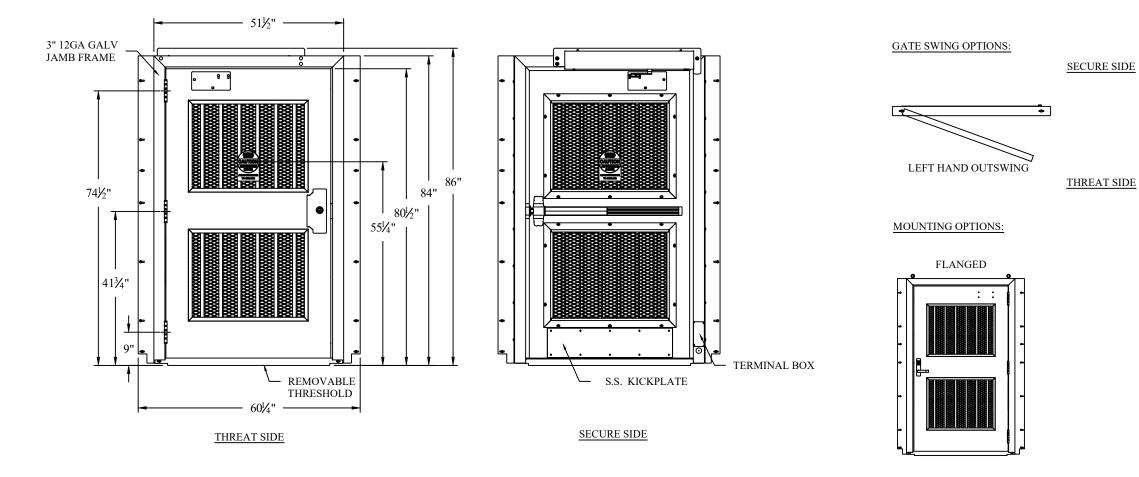
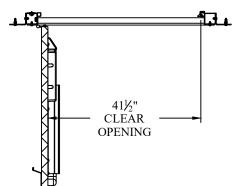
NOTES: Gate shown with left hand outswing 3" 12ga Galvanized Jamb (standard) 1-3/4" 14ga Galvanized Gate (standard) Rockwood Pull Handle Von Duprin 99 Series Exit Device with Quiet Electric Latch Retraction Torxun Autoped Model 10 Operator Terminal Box with connections to Operator (see installation instructions for wiring layout) Heavy Duty McKinney Hinge (x3) (standard) 1" Picket with X-Span Infill (other infill options available)

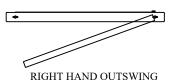




12/2022











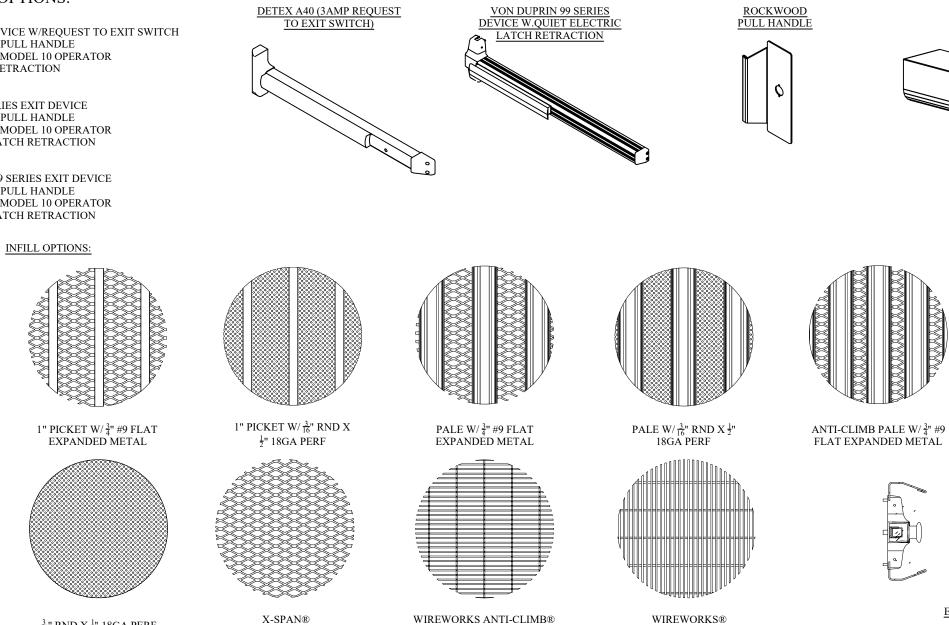
**ASSA ABLOY** 

## HARDWARE OPTIONS:

SET 3EL-AG DETEX V40 EXIT DEVICE W/REQUEST TO EXIT SWITCH ROCKWOOD VRT16 PULL HANDLE TORXUN AUTOPED MODEL 10 OPERATOR ELECTRIC LATCH RETRACTION

<u>SET 4EL-AG</u> VON DUPRIN 99 SERIES EXIT DEVICE ROCKWOOD VER16 PULL HANDLE TORXUN AUTOPED MODEL 10 OPERATOR QUIET ELECTRIC LATCH RETRACTION

<u>SET 4CEL-AG</u> CBC VON DUPRIN 99 SERIES EXIT DEVICE ROCKWOOD VER16 PULL HANDLE TORXUN AUTOPED MODEL 10 OPERATOR QUIET ELECTRIC LATCH RETRACTION



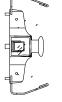
 $\frac{3}{16}$ " RND X  $\frac{1}{2}$ " 18GA PERF

X-SPAN® .75" X #9F

3" X .5" X 10.5GA

WIREWORKS® .5" X 3" X 8GA & 6GA





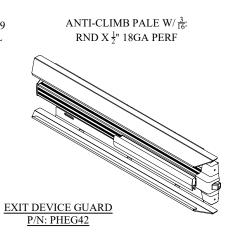


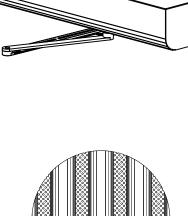
ASSA ABLOY, the global leader in door opening solutions



EXODUS® INFILL

**AMERISTAR**<sup>®</sup>





TORXUN AUTOPED MODEL <u>10 OPERATOR</u>